

1206 SMD LED 60 Degree View Angle

VS 6778

Description

This lens construction of this series is different from other Flat type of SMD LED. Within the lens itself, there is an additional lens construction for better focusing of light output. Thus, increase the luminous intensity. Red, Yellow and Green emitting colors are made of high efficiency AlGaInP materials. All above carrying high luminosity under low current condition characteristics.



Applications

- Industrial control systems signal indicator
- Automotive features
- Front panel indicator
- Status indication





Electronic Optical Characteristics (at 20mA):

Part Number	Emitted Color	λ (nm)		Lens	lv(mcd)		View	VF(V)	
	Emitted Color	λd	λр	Color	Min.	Тур.	Angle	Тур.	Max.
VS 6778	Red	624	632	Clear	71	115	60	2.0	2.4

Absolute Maximum Ratings (at Ta=25°C)

P _D (mW)	IFP(mA)	IF(mA)	Iron Solder (℃)	$IR(uA)@V_{R=}5V$	Topr(℃)	Tstg(℃)
60	100*	25	350 ± 5 for 3 sec.	10	-40~+85	-40~+100

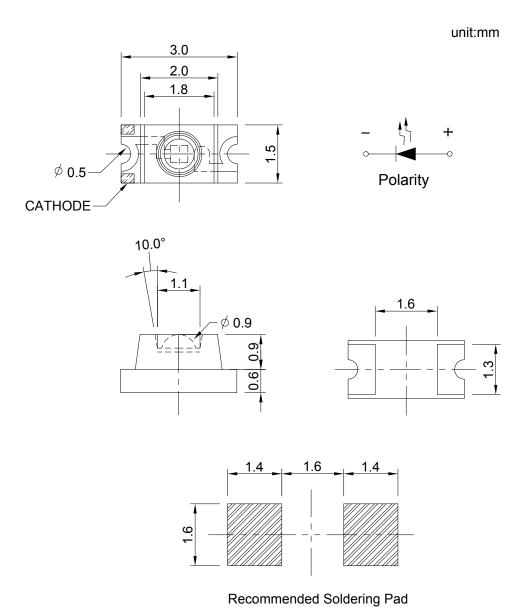
Note: Please take note the Absolute Maximum Rating values. Any operation beyond the specify ratings in this table will result degradation of LED life-span and may cause LED to fail.

*IFP: Peak Forward Current under 1/10 duty, 1KHz condition

Version:2.0 Spec: VS 6778 Page 1 of 5



Package Dimension:



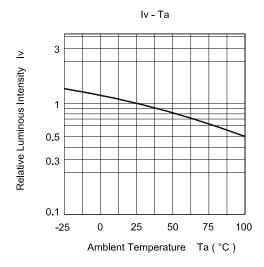
Notes:

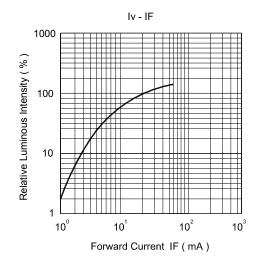
- 1. All dimensions are millimeters.
- 2. Tolerance is ± 0.2mm unless otherwise specified.
- 3. Specifications are subject to change without notice.

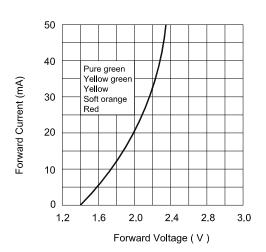
Version: 2.0 Spec: VS 6778 Page 2 of 5

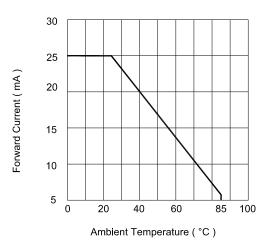


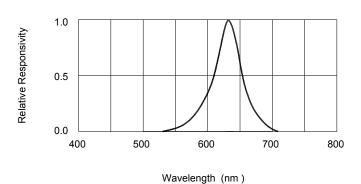
Optical Characteristics Curves







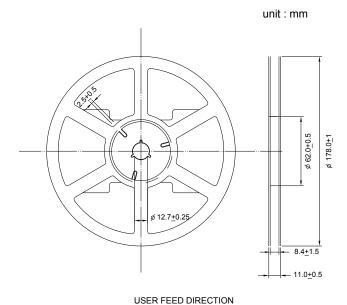




Version:2.0 Spec: VS 6778 Page 3 of 5

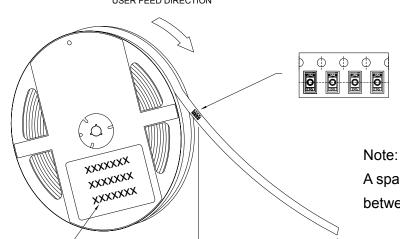


Reel Dimension:



Note:

Available in 8mm carrier tape on 178mm diameter reels. (3,000 pieces)

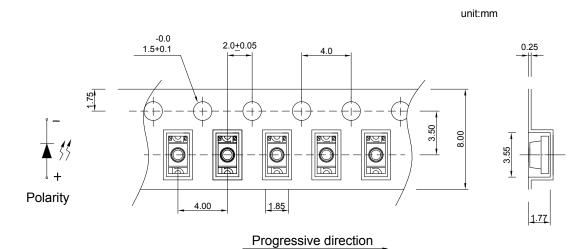


Polarity

A spacing of approximately 160mm between the front edge of tape

Tape Dimension:

PRINTED LABEL



160mm Min.

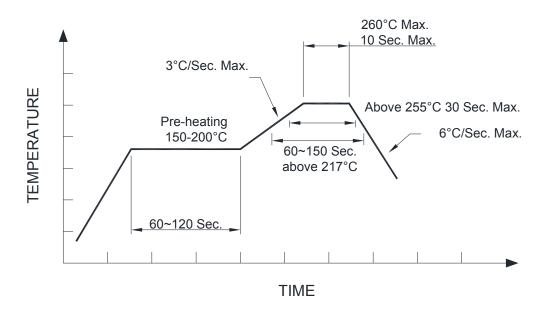
Version:2.0

Spec: VS 6778

Page 4 of 5



Recommended Pb-free re-flow soldering profile:



Note:

All the specifications listed in this data sheet are suitable for general electronic equipment, office equipment and communication devices. Kindly consult Sales Representatives for specific reliabilities request, Forward Voltage, Luminous Intensity, Wavelength, Radiant Power or Viewing Angle.

Version:2.0 Spec: VS 6778 Page 5 of 5